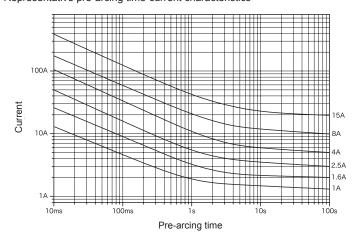
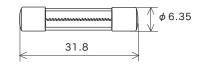
Representative pre-arcing time-current characteristics







Scale: 1/1 (mm)

Rated voltage	Certification	Rated current (I _N) *1	Rated breaking current		Temp. rise	Current carrying capacity	Overload operation
AC 250 V	(I) (S)	100 mA-1 A	10000 A	PF 0.7–0.8	70 K or less at 1.1 <i>I</i> _N	1.1 I _N for 15 min or more after temperature stabilization occurs	Within 60 min at 1.35 I _N Within 2 min at 2.0 I _N
		Over 1 A–8 A	200 A				
	c SN us	Over 8 A–30 A			-	1.0 I _N until constant temperature is obtained on each part	

^{*1:} Customer-requested rated current values can be supplied from within the given range.

Pb free

Over 8 A-30 A

This product uses high melting temperature type solder containing 85% by weight or more lead. This type of solder is exempted from the RoHS Directive.

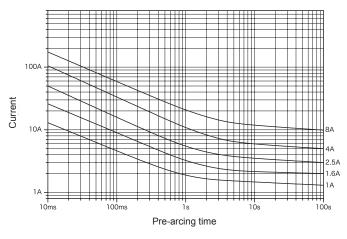
ST4 N1

Inrush-withstand

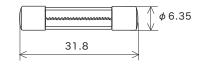
RoHS-compliant

Pb free

Representative pre-arcing time-current characteristics







Scale: 1/1 (mm)

Rated voltage	Certification	Rated current (I _N) *1	Rated breaking current		Temp. rise	Current carrying capacity	Overload operation
AC 250 V	(h) (B)	100 mA–1 A	10000 A	PF 0.7–0.8	70 K or less at 1.1 I _N	1.1 / _N for 15 min or more after temperature stabilization occurs	Within 60 min at 1.35 / _N Within 2 min at 2.0 / _N
		Over 1 A–8 A	200 A				
	₽\$ *2	100 mA–1 A	500 A		At 1.1 I _N , 140 K or less at the center, 60 K or less at the contact	1.1 I _N until constant temperature is obtained on each part	
		Over 1 A–8 A	100 A				

^{*1:} Customer-requested rated current values can be supplied from within the given range.

^{*2: 100} mA-8 A

^{*2:} Fuses with rated currents of less than 1 A are not considered electrical products per the Electrical Appliance and Material Safety Law.